The Farmers Bank

Portland, Tennessee


Loan to Deposit Ratio

March 31, 2021	66.47%
June 30, 2021	66.21%
September 30, 2021	65.02%
December 31, 2021	63.95%
March 31, 2022	62.67%
June 30, 2022	67.13%
September 30, 2022	70.92%
December 31, 2022	73.14%
March 31, 2023	72.59%
June 30, 2023	73.55%
September 30, 2023	76.55%
December 31, 2023	73.71%

	PCT 28 76 99 99 92	53 99 99 99 99	56 51 54 54 58 57 55 75 51 80 75 51 80 75	633,960 116,119 0 0 750,079	218,750 92,886 438,443 750,079 N/A 750,079	53,953 38,406 696,126 74,733 43,268 38,406 15,547 15,547
Liquidity 03/06/2024 :	12/31/2022 PG 5 88.96 9.79 0.50 0.02 0.03 100.00	28.15 13.22 56.33 100.00 0.00 100.00	2.61 81.30 6.57 6.57 42 173.41 -4.94 73.79 80.04 41.50 1.58 80.04 41.50 2.20 2.20 2.20 3.97 3.97	07 N	0 4	
	BANK BANK 84.52 15.48 0.00 0.00 0.00 100.00	29.16 12.38 58.45 100.00 0.00 100.00	5.37 82.64 4.56 32.28 113.79 -11.25 73.14 73.14 73.14 73.14 73.14 73.14 73.14 73.14 73.14 73.14 73.14 73.14 73.14 71.25 73.14 71.25 73.14 71.25 73.14 71.25			
	PCT 17 86 99 93	53 65 99 99	55 58 74 58 74 55 74 74 74 75 75 75 74 74 74 74 74 75 74 74 74 74 74 74 74 74 74 74 74 74 74	629,193 149,228 0 0 778,421	218,635 88,984 470,802 778,421 N/A N/A	72,028 68,815 706,393 31,400 68,815 3,213 3,213
	03/31/2023 PG 5 88.74 10.00 0.51 0.51 0.02 0.03 100.00	27.39 12.97 57.41 100.00 0.00 100.00	3.62 7.9.61 7.43 7.43 184.86 -3.42 -3.42 7.4.45 7.4.45 7.68 37.69 37.68 37.69 37.69 37.69 37.69 37.69 37.68 37.69 37.69 37.69 37.69 37.69 37.69 37.69	94 7	7 44 2	7
	BANK BANK 80.83 19.17 0.00 0.00 0.00	28.09 11.43 60.48 100.00 0.00 100.00	5.71 5.71 7.85 7.85 7.85 7.13 7.71 72.59 N/A 0.00 0.00 0.00 0.00 0.00			
	PCT 22 82 99 92 92	5 5 9 9 9 9 9 9 9 9 9 9 9 9 9 9 9 9 9 9	53 54 55 55 55 74 73 73 73 73 73 73 73 73	622,828 131,899 0 0 754,727	220,306 85,999 448,422 754,727 N/A N/A	79,348 73,774 675,379 108,890 21,115 73,774 5,574
FARMERS BANK, THE; PORTLAND, TN Liquidity & FundingPage 10	06/30/2023 PG 5 88.82 9.92 0.51 0.02 0.04 100.00	26.90 12.52 58.38 100.00 0.00 100.00	6.01 77.78 8.88 8.88 129.40 -0.76 -0.76 39.35 2.25 39.35 2.25 2.21 2.25 39.33 2.25 39.33 2.25 39.33 3.66	0- N	0 4 1 1	ω -
	BANK BANK 82.52 17.48 0.00 0.00 100.00	29.19 11.39 59.42 100.00 0.00 100.00	7.69 79.18 8.65 8.65 8.65 27.08 111.61 -2.49 8.24 0.00 0.00 0.00 0.00 0.00 0.00			
.RS BAN	PCT 30 74 99 90	60 55 99 99	61 64 64 64 64 64 64 73 73 73 73 88 88 88 88 88	619,151 107,369 0 0 726,520	213,453 83,429 429,638 726,520 N/A 726,520	93,958 87,841 645,562 112,716 74,841 6,117 13,000
FARMEF Liquidity	09/30/2023 PG 5 88.90 9.85 0.53 0.02 0.04 100.00	26.43 12.18 59.22 100.00 0.00 100.00	6.73 77.26 9.55 9.55 116.41 112.83 0.69 0.69 77.56 87.35 38.35 38.35 38.35 3.15 0.32 0.32 0.32 0.32 3.15 3.79	0- N	0 4	ο Γ
901938	00 BANK 85.22 14.78 0.00 0.00 0.00 100.00	29.38 11.48 59.14 100.00 0.00 100.00	10.76 77.19 10.50 97.90 0.50 0.50 0.00 0.00 0.00 0.00 0.00 0			
	PCT 25 41 99 88	57 45 60 99 99	51 54 52 852 87 87 87 87 87 87 87 87 87 87 87 87 87	604,952 125,721 0 0 730,673	200,414 79,051 451,208 730,673 N/A 730,673	87,010 83,391 643,663 119,326 12,608 83,391 3,619 3,619
	12/31/2023 PG 5 88.32 10.34 0.57 0.01 100.00	25.93 12.20 59.71 100.00 0.00 100.00	7.24 76.05 10.06 107.35 1.57 7.157 7.57 7.35 37.37 2.63 37.37 2.63 37.37 2.63 37.37 2.63 37.37 2.63 37.37 2.63 2.63 4.53 2.63 4.33 4.33	94 2	0 4 1 1	0 4
	BANK BANK 82.79 0.00 0.00 0.00 0.00	27.43 10.82 61.75 100.00 0.00 100.00	7.93 76.56 9.92 94.18 94.18 1.40 1.40 0.00 0.00 0.00 0.00 0.00 0.00			
FDIC Certificate # 1696 OCC Charter # 0 Public Report	Percent of Total Deposits Individ, Partnerships, and Corp. U.S. Govt, States & Political Sub in U.S. Comml Banks & Other Dep Inst. in U.S. Banks in Foreign Countries Foreign Govts and Official Inst. Total deposits	Domestic Demand Deposits Domestic Other Transaction Accts Domestic Nontransaction Accts Total Domestic Deposits Deposits in Foreign Offices Total Deposits	Liquidity/Funding Ratios Net Non Core Fund Dep \$250M Core Deposits Short Term Non Core Funding S.T Inv to S.T. Ncore Fund S.T. Asset to S.T. Liabilities Net Loans & Leases to Deposits Net Loans & Leases to Deposits Irit Dep Mat < 1 Yr to Bkr Deps Brokered Deposits to Deposits Listing Service and Brkrd Dep to Deps Sec Bor + sec FFP to Tot Bor + FFP Recip Brkrd Dep to Tot Brkrd Dep	Total Deposits Individ, Partnerships, and Corp. U.S. Govt, States & Political Sub in U.S. Comml Banks & Other Dep Inst. in U.S. Banks in Foreign Countries Foreign Govts and Official Inst. Total Deposits	Domestic Demand Deposits Domestic Other Transaction Accts Domestic Nontransaction Accts Total Domestic Deposits Deposits in Foreign Offices Total Deposits	Other Liquidity/Funding Data Non Core Liabilities \$250M Short Term Non Core Funding Core Deposits Time Deps \$250M & Under Mat < 1 Yr Time Deps \$250M Mat < 1 Yr Time Deps over \$250M Mat < 1 Yr Time Deps over \$250M Mat < 1 Yr Fed Home Loan Bor Mat < 1 Yr

Fed Home Loan Bor Mat > 1 Yr Other Borrowing Mat < 1 Year Other Borrowing Mat > 1 Year Secured Other Borrowings Federal Funds Purchased Secured Fed Funds Purchased Listing Service Deposits Brokered Deposits Reciprocal Brokered Deposits






000000000

0 0 0 0 0 0 0 0 0

000000000

	PCT 31 74 98 99 93	52 57 99 99	44 71 71 73 73 73 73 73 73 73 73 73 73 73	633,693 103,020 0 0 736,713	202,602 97,183 436,928 736,713 N/A 736,713	64,191 53,991 672,522 103,255 59,113 53,991 10,200 0
901938 FARMERS BANK, THE; PORTLAND, TN Liquidity & FundingPage 10	130/2021 PG 5 89.38 9.22 0.03 0.03 0.00 100.00	26.12 12.06 59.61 100.00 0.00 100.00	-7.75 81.25 81.25 4.74 4.74 4.72 33.33 51.48 51.16 51.16 51.16 51.43 51.48 51.43 51.48 51.43 51.48 0.99 0.90 0.90 0.90 3.318 3.318	67 N	X 44 X	
	BANK 86.02 13.98 0.00 0.00 0.00	27.50 13.19 59.31 100.00 0.00 100.00	-7.21 79.57 6.39 6.39 186.65 71.23 8.65 71.23 8.65 71.23 0.00 0.00 0.00 0.00			
	PCT 27 78 98 99 93	46 50 99 99	44 33 12 12 12 14 14 14 14 14 14 14 14 14 14 14 14 14	639,555 116,297 0 0 755,852	199,100 98,218 458,534 755,852 N/A N/A	64,324 54,179 691,528 107,503 49,926 54,179 10,145
	12/31/2021 PG 5 9.40 0.54 0.54 0.02 100.00	26.80 12.87 58.11 58.11 100.00 0.00 100.00	-7.91 82.03 4.48 505.15 505.15 67.94 67.94 67.94 67.94 67.94 73.65 0.91 0.91 0.35 1.52 2.56 2.56 2.56	94 6		0 -
	BANK BANK 84.61 15.39 0.00 0.00 0.00 100.00	26.34 12.99 60.66 100.00 0.00 100.00	-5.74 -5.74 79.87 6.26 194.24 180.41 -15.02 8.3.95 69.30 N/A 0.00 0.00 0.00 0.00 0.00			
	PCT 26 46 99 93	50 66 99 99	57 32 32 32 45 45 64 4 85 64 8 87 86 76 87 87 87 87 87 87 87 87 87 87 87 87 87	656,193 122,576 0 0 778,769	214,236 92,941 471,592 778,769 N/A N/A 778,769	64,063 54,362 714,706 105,691 46,626 54,362 54,362 9,701
	0.02 PG 5 9.50 0.50 0.02 0.02 100.00	27.26 13.10 57.35 100.00 0.00 100.00	-7.73 -7.73 83.29 519.11 248.11 -11.41 -11.41 66.49 70.85 32.29 0.32 0.32 0.32 0.32 0.32 0.32 3.25	0 -	7 4 4 5	
	BANK BANK 84.26 15.74 0.00 0.00 0.00	27.51 11.93 60.56 100.00 0.00 100.00	-2.56 81.56 6.20 152.73 152.73 163.95 -11.68 6.2.67 68.29 N/A 0.00 0.00 0.00 0.00			
	PCT 39 66 99 91	52 50 61 99 99	55 55 86 84 84 84 85 85 75 75 75 75 75 75 75 75 75 75 75 75 75	659,991 94,680 0 0 754,671	215,397 101,928 437,346 754,671 N/A 754,671	46,752 37,318 96,702 96,702 47,022 37,318 9,434 9,434
	USK30/222 89.21 9.50 0.54 0.02 0.02 0.02 0.02	27.73 13.02 56.94 100.00 0.00 100.00	-3.53 -3.53 83.49 83.49 217.68 -8.81 68.24 73.89 73.89 73.89 0.99 0.99 0.33 0.99 0.33 2.715 2.05 2.05	U P		14
	BANK BANK 87.45 12.55 0.00 0.00 0.00	28.54 13.51 57.95 100.00 0.00 100.00	0.87 83.85 4.42 108.10 167.67 167.67 10.90 67.13 77.13 77.13 0.00 0.00 0.00 0.00 0.00 0.00			
	PCT 49 56 99 99 92	56 47 58 99 99	52 52 54 54 54 57 50 50 57 57 50 57 57 50 57 50 50 50 50 50 50 50 50 50 50 50 50 50	661,943 75,803 0 0 737,746	225,587 96,254 415,905 737,746 N/A 737,746	41,782 37,271 695,964 99,534 34,520 37,271 4,511
	09/30/2022 PG 5 89.16 9.53 0.51 0.02 0.02 100.00	28.26 13.25 56.07 100.00 0.00 100.00	-0.88 83.14 5.34 7.29 7.121 7.121 7.121 7.121 7.121 7.123 7.68 37.68 37.68 37.68 37.68 37.68 37.68 37.68			C
	BANK BANK 89.73 10.27 0.00 0.00 100.00	30.58 13.05 56.38 100.00 0.00 100.00	3.17 3.17 4.53 4.53 4.53 4.53 1.52.69 -8.76 7.0.92 7.5.18 0.00 0.00 0.00 0.00			
FDIC Certificate # 1696 FRB OCC Charter # 0 Cour Public Report	Percent of Total Deposits Individ, Partnerships, and Corp. U.S. Govt, States & Political Sub in U.S. Comml Banks & Other Dep Inst. in U.S. Banks in Foreign Countries Foreign Govts and Official Inst. Total deposits	Domestic Demand Deposits Domestic Other Transaction Accts Domestic Nontransaction Accts Total Domestic Deposits Deposits in Foreign Offices Total Deposits	Liquidity/Funding Ratios Net Non Core Fund Dep \$250M Core Deposits Short Term Non Core Funding S.T Inv to S.T. Ncore Fund S.T. Asset to S.T. Liabilities Net Loans & Leases to Assets Net Loans & Leases to Assets Net Loans & Leases to Deposits Brkr Dep Mat < 1 Yr to Brkr Deps Brokered Deposits to Deposits Listing Service Dep to Deposits List Service and Brkrd Dep to Deps Sec Bor + sec FFP to Tot Brkrd Dep Recip Brkrd Dep to Tot Brkrd Dep	Total Deposits Individ, Partnerships, and Corp. U.S. Govt, States & Political Sub in U.S. Comml Banks & Other Dep Inst. in U.S. Banks in Foreign Countries Foreign Govts and Official Inst. Total Deposits	Domestic Demand Deposits Domestic Other Transaction Accts Domestic Nontransaction Accts Total Domestic Deposits Deposits in Foreign Offices Total Deposits	Other Liquidity/Funding Data Non Core Liabilities \$250M Short Term Non Core Funding Core Deposits Time Deps \$250M & Under Mat > 1 Yr Time Deps over \$250M Mat < 1 Yr Time Deps over \$250M Mat > 1 Yr Fed Home Loan Bor Mat < 1 Yr

Fed Home Loan Bor Mat > 1 Yr Other Borrowing Mat < 1 Year Other Borrowing Mat > 1 Year Secured Other Borrowings Federal Funds Purchased Secured Fed Funds Purchased Listing Service Deposits Brokered Deposits Reciprocal Brokered Deposits








0 0 0 0 0 0 0 0 0

000000000

PCT 25 84 99 93 93	60 99 99 99 99	46 53 86 53 53 86 87 87 87 87 87 87 86 80 87 87 80 86 80 87 80 80 80 80 80 80 80 80 80 80 80 80 80	30,975 98,642 10 0 29,627	56,786 68,784 04,057 29,627 N/A 29,627	73,842 63,070 555,785 61,2784 61,2784 63,070 63,070 10,772
730/2020 PG 5 89.28 8.91 0.91 0.11 0.00 100.00	21.25 9.44 67.61 100.00 0.00 100.00	0.11 77.52 6.39 6.39 7.11 8.084 88.58 43.50 1.50 1.50 0.67 2.54 1.57 3.01	້ວ	← 40 0	
00 BANK 84.33 15.67 0.00 0.00 0.00 100.00	24.90 10.92 64.17 100.00 0.00 100.00	-0.90 76.33 8.66 8.66 125.67 125.80 -6.23 71.24 80.71 0.71 0.00 0.00 0.00 0.00			
PCT 29 98 93 93	60 99 99 99	42 38 38 38 42 48 71 58 71 58 71 71 71 71 71 71 71 71 71 71 71 71 71	947,822 91,117 0 0 338,939	(63,864 73,187 401,888 338,939 N/A 338,939	70,552 60,386 568,387 111,750 61,129 60,386 10,166
N30/2020 PG 5 89.47 8.85 0.84 0.02 0.00 100.00	22.02 9.82 66.37 100.00 0.00 100.00	-0.40 -0.40 6.01 5.01 -7.11 -7.25 -7.11 -7.25 -7.11 -7.25 -7.11 -7.25 -7.11 -7.25 -7.11 -7.25 -7.11 -7.25 -7.11 -7.25 -7.11 -7.25 -7.11 -7.25 -7.11 -7.25 -7.11 -7.25 -7.11 -7.25 -7.11 -7.25 -7.11 -7.25 -7.11 -7.25 -7.11 -7.25 -7.25 -7.11 -7.25 -7.25 -7.11 -7.25 -7.11 -7.25 -7.25 -7.11 -7.25 -7.25 -7.25 -7.11 -7.25 -7			Lý .
BANK BANK 85.74 14.26 0.00 0.00 100.00	25.65 11.45 62.90 100.00 0.00 100.00	-2.22 76.83 8.16 139.22 131.67 7.1.41 N/A 0.00 0.00 0.00 0.00			
PCT 27 79 98 93 93	5 2 2 2 2 2 2 2 2 2 2 2 2 2 2 2 2 2 2 2	50 65 71 85 71 71 71 71 71 71 71 71 71 71 71 71 71	58,638 97,789 0 0 56,427	64,072 73,568 18,787 56,427 N/A 56,427	64,568 49,415 591,859 591,06 67,654 49,415 15,153
2/31/2/02/0 PG 5 89.38 8.96 8.96 0.81 0.03 0.03 0.00	22.83 10.73 64.55 100.00 0.00 100.00	-3.83 79.11 5.52 375.36 -9.24 75.84 75.84 75.84 75.84 75.84 75.84 75.84 2.18 2.18 2.18 2.18 2.44	o u	- 400	<u>م</u> ا
BANK 85.10 14.90 0.00 0.00 0.00	24.99 11.21 63.80 100.00 0.00 100.00	-2.66 -2.66 6.50 6.50 164.63 161.52 -12.02 69.76 0.00 0.00 0.00 0.00 0.00			
PCT 33 44 98 99	52 59 99 99	52 33 44 83 85 87 85 87 87 87 87 87 87 87 87 87 87 87 87 87	885,192 90,059 0 0 575,250	76,265 79,435 119,551 875,250 N/A 875,250	65,227 54,500 610,024 98,807 66,057 54,500 10,727 10,727 0
0.000 0.000	24.81 11.44 61.74 100.00 0.00 100.00	-7.04 -7.04 4.94 4.94 4.94 -11.04 7.2.31 7.55 1.09 1.09 0.48 1.88 1.88 1.88 1.88 3.96	U) U	- 40 0	U
000 BANK 86.66 13.34 0.00 0.00 0.00 100.00	26.10 11.76 62.13 100.00 0.00 100.00	-4.55 7.00 7.00 172.82 166.43 -13.08 66.47 73.55 N/A 0.00 0.00 0.00 N/A N/A			
PCT 30 75 98 99	49 59 99 99	47 33 33 37 33 37 33 33 33 33 33 33 33 33	08,262 99,884 0 0 0 0 0 0 0 0 0,146	83,461 96,410 128,275 08,146 N/A 08,146	62,718 52,628 645,428 99,203 64,583 52,628 10,090
FG 5 FG 5 89.41 9.10 0.66 0.03 0.00 100.00	25.61 11.75 60.55 100.00 0.00 100.00	-6.67 -6.67 80.89 4.95 -11.11 -11.11 70.90 76.27 71.04 1.77 1.04 3.17 3.17 3.17	9 1		U
00 85.89 85.89 0.00 0.00 0.00 100.00	25.91 13.61 60.48 0.00 0.00 100.00	-5.54 79.25 6.46 179.06 179.06 -14.74 66.21 72.64 72.64 0.00 0.00 0.00 0.00 0.00			
Percent of Total Deposits Individ, Partnerships, and Corp. U.S. Govt, States & Political Sub in U.S. Comml Banks & Other Dep Inst. in U.S. Banks in Foreign Countries Foreign Govts and Official Inst. Total deposits	Domestic Demand Deposits Domestic Other Transaction Accts Domestic Nontransaction Accts Total Domestic Deposits Deposits in Foreign Offices Total Deposits	Liquidity/Funding Ratios Net Non Core Fund Dep \$250M Core Deposits Short Term Non Core Funding S.T Inv to S.T. Ncore Fund S.T. Asset to S.T. Liabilities Net S.T. Liabilities to Assets Net Loans & Leases to Deposits Net Loans & Leases to Deposits Rirk Dep Mat < 1 Yr to Brkr Deps Brokered Deposits to Deposits Listing Service Dep to Deposits Listing Service and Brkrd Dep to Deps Sec Bor + sec FFP to Tot Bor + FFP Recip Brkrd Dep to Tot Brkrd Dep	Total Deposits Individ, Partnerships, and Corp. U.S. Govt, States & Political Sub in U.S. Comml Banks & Other Dep Inst. in U.S. Banks in Foreign Countries Foreign Govts and Official Inst. Total Deposits	Domestic Demand Deposits Domestic Other Transaction Accts Domestic Nontransaction Accts Total Domestic Deposits Deposits in Foreign Offices Total Deposits	Other Liquidity/Funding Data Non Core Liabilities \$250M Short Term Non Core Funding Core Deposits Time Deps \$250M & Under Mat < 1 Yr Time Deps over \$250M Mat < 1 Yr Time Deps over \$250M Mat < 1 Yr Fed Home Loan Bor Mat < 1 Yr
	OG53012021 033312020 033312020 033312020 033302020 03300200 03300200 <th< td=""><td></td><td>$\begin{array}{cccccccccccccccccccccccccccccccccccc$</td><td></td><td>$\begin{array}{c ccccccccccccccccccccccccccccccccccc$</td></th<>		$ \begin{array}{cccccccccccccccccccccccccccccccccccc$		$ \begin{array}{c ccccccccccccccccccccccccccccccccccc$

Fed Home Loan Bor Mat > 1 Yr Other Borrowing Mat < 1 Year Other Borrowing Mat > 1 Year Secured Other Borrowings Federal Funds Purchased Secured Fed Funds Purchased Listing Service Deposits Brokered Deposits Reciprocal Brokered Deposits





000000000

0 0 0 0 0 0 0 0 0

000000000